

PROMIX 60.TW (TWIN SHAFT MIXER) CONCRETE BATCHING PLANT

TECHNICAL SPECIFICATIONS





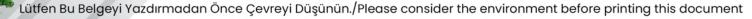


🚹 间 🞯 💙 🖸 🞯 👽 🎯 / @concreteplanten

FACTORY : Şinik Organize Sanayi Sitesi 1 Nolu Cadde No:23 - Akçabaat -Trabzon / TURKEY SALES OFFICE : Sanayi Mahallesi Devlet Karayolu Caddesi No:84 - Ortahisar -Trabzon / TURKEY info@megaexportglobal.com- info@megaconcreteplants.com

S+90 542 359 67 37

www.megaconcreteplants.com





FACTORY : Şinik Organize Sanayi Sitesi 1 Nolu Cadde No:23 Akçabaat - Trabzon / TURKEY - info@megaexportglobal.com SALES OFFICE :Sanayi Mahallesi Devlet Karayolu Caddesi No:84 Ortahisar -Trabzon / TURKEY-info@megaconcreteplants.com

2000 KG x 4 PCS / TUNA - S TYPE LOAD CELL - ADJUSTABLE CONNECTION

S+90 542 359 67 37

GENERAL TECHNICAL SPECIFICATIONS

AGGREGATE HODDERS

CE

ISO9001



AGGREGATE HOFFERS		
CAPACITY	3x15 m ³ = 45 m ³	
UPPER CHAMBER	BOLT - DISASSEMBLY - 3 mm SPECIAL BENDING SHEET + SUPPORT PROFILE	
CHASSIS TECHNICAL SPECIFICATIONS	150x250 5 mm SQUARE PROFILE	
DISCHARGE FUNNEL	4 mm + 3 mm REINFORCED - REPLACEABLE WEAR PLATE	
BEARING COVER	PILLOW BLOCK UCP 206	
DISCHARGE GATE	3x2 PIECES	
COVER DRIVE AND CONTROL	PNEUMATIC PISTON - Ø80x320 FENITSA / LOCKED VALVE - 24 V DC	
VIBROMOTOR	AVM 300/3 x 6 - AVIBRO - WITH CARRY HANDLE	

3 mm SPECIAL BENDING SHEET

7,5 KW GEAR MOTOR

AVM 300/3 x 1

160 TONS / HOUR

3 mm 120° - CHAIN DISTANCE ADJUSTMENT

NPU 160 / EA 9800 x BG 800 mm - 4 LAYERS 10 mm

NPU 200 / EA 30000 x BG 800 mm - 5 LAYERS 12 mm

CONNECTED FROM 4 PLACES - ADJUSTABLE

ø60x300 BEARING WITH DUST RETAINING COVER

WEIGHING BELT UNDER AGGREGATE HOPPERS

AGGREGATE TRANSFER CONVEYOR

CAPACITY

DRIVE

WEIGHING EQUIPMENT

FLOW CONTROL VALVES

CONVEYOR ROLLER

CHARACTERISTICS BAND LEGS

BELT SLIP BACKSTOP

UPPER SAFETY RING

PAINT

LADDER TECHNICAL SPECIFICATION

VIBROMOTOR

CAPACITY

BELT CHASSIS AND TIRE SIZE

BAND CHASSIS - DIMENSIONS AND

3200 KG









1" 3/4" WELDED PIPE PASSING SYSTEM

1 LAYER PRIMER - 1 LAYER RAPID PAINT

SHEET METAL - BOLTED

ONE-WAY LOCK ON THE REDUCER





CAPACITY AND OPERATING ANGLE	18 TON / HOUR / 30-40°
BODY TECHNICAL SPECIFICATION	8" SEAMLESS PIPE X 9 m
FILLING PORT	12" UNIVERSAL
DISCHARGE	8" FIXED ANGLE
INTERMEDIATE BEARING	REPLACEABLE MILLING ATTACHMENT - LUBRICABLE
MAINTENANCE COVER	UNDER THE MOTOR
DRIVE	7,5 KW GEAR MOTOR
PAINT	1 LAYER PRIMER - 1 LAYER RAPID PAINT

AGGREGATE HOLDING BUNKER

CEMENT SCREW CONVEYOR

CAPACITY	1.8 dm ³
BODY TECHNICAL SPECIFICATION	5 mm SHEET METAL
DISCHARGE FUNNEL	5 mm + 3 mm REINFORCED - REPLACEABLE WEAR PLATE
DISCHARGE GATE	1 UNIT
COVER DRIVE	PNEUMATIC PISTON - 2 x Ø80x200 FENITSA
COVER CONTROL	LOCKED VALVE / 24 V DC - TEKNOFLUID
BEARING COVER	PILLOW BLOCK UCF 207
PAINT	1 LAYER PRIMER - 1 LAYER RAPID PAINT

www.megaconcreteplants.com



FACTORY : Şinik Organize Sanayi Sitesi 1 Nolu Cadde No:23 Akçabaat - Trabzon / TURKEY - info@megaexportglobal.com SALES OFFICE :Sanayi Mahallesi Devlet Karayolu Caddesi No:84 Ortahisar -Trabzon / TURKEY-info@megaconcreteplants.com

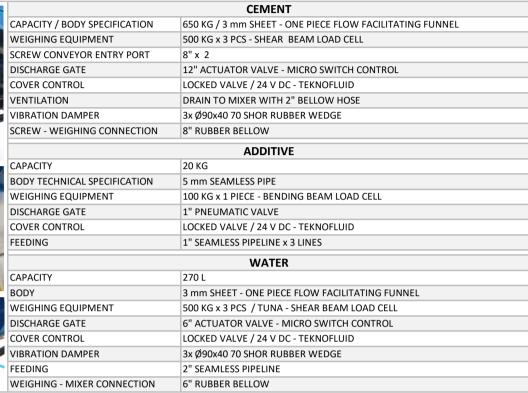
+90 542 359 67 37

GENERAL TECHNICAL SPECIFICATIONS

CEMENT - ADDITIVE - WATER WEIGHING SYSTEM







SO9001

CONCRETE MIXER



MIXER TYPE	TWIN SHAFT MIXER (ITALIAN) - 6+6 MIXING ARM	
INTERNAL VOLUME CAPACITY	1500 L	
WET CONCRETE CAPACITY	1000 L - TOTAL WEIGHT OF 2400 KG READY MIX CONCRETE	
DRY CONCRETE CAPACITY	500 L - TOTAL WEIGHT OF 1200 KG, PAVER, BLOCK CONCRETE	
DISCHARGE GATE	SINGLE OUTPUT - DOUBLE ACTION AND LOCKED VALVE / 24 V DC	
COVER DRIVE	Ø50 X 300 HYDRAULIC PISTON x 3 PCS	
COVER CONTROL	LOCKED VALVE / 24V DC - STAGE DISCHARGE / OXIM	
ELECTRIC MOTOR	2x18,5 KW - ECHTOP IE2	
REDUCER	BREVINI - PLANETARY	
BEARING	SPECIAL CASTING BODY - AUTOMATIC LUBRICATION	
MAINTENANCE COVER	1 PIECE - WITH SAFETY SENSOR	
BASE WEAR PLATE	25 mm NI HARD CASTING - REPLACEABLE - BOLTED	
SIDE WEAR PLATE	15 mm NI HARD CASTING - REPLACEABLE - BOLTED	
MIXER PALLETS	25 mm NI HARD CASTING - REPLACEABLE - BOLTED	
AUTOMATIC LUBRICATION	DIGITAL DISPLAY AND PROGRAMMABLE	
CONTROL CABIN		



A	DIMENSIONS	2,2m x 2,4 m x 4m
	SIDE WALLS	5 cm EPS SANDWICH PANEL
	FLOOR SPECIFICATIONS	20 mm BETOPAN - MINEFLO COATING
	CEILING SPECIFICATIONS	5 cm GLASS WOOL
	CHASSIS TECHNICAL SPECIFICATIONS	SPECIAL BENDING 120x120 SHEET PROFILE 2,5 mm
	WINDOW SPECIFICATIONS	120x120 3 PIECES

COMPRESSOR AND AIR INSTALLATION



CAPACITY - TYPE	500 L / MIN - PISTON COMPRESSOR	
MOTOR POWER	5,5 KW	
OPERATING PRESSURE	6-8 BAR (MAXIMUM 12 BAR)	
PRESSURE SWITCH	ADJUSTABLE TANK TOP PRESSURE AUTOMATIC	
VIBRATION DAMPER	Ø120 60 SHOR RUBBER WEDGE x 4 PCS	

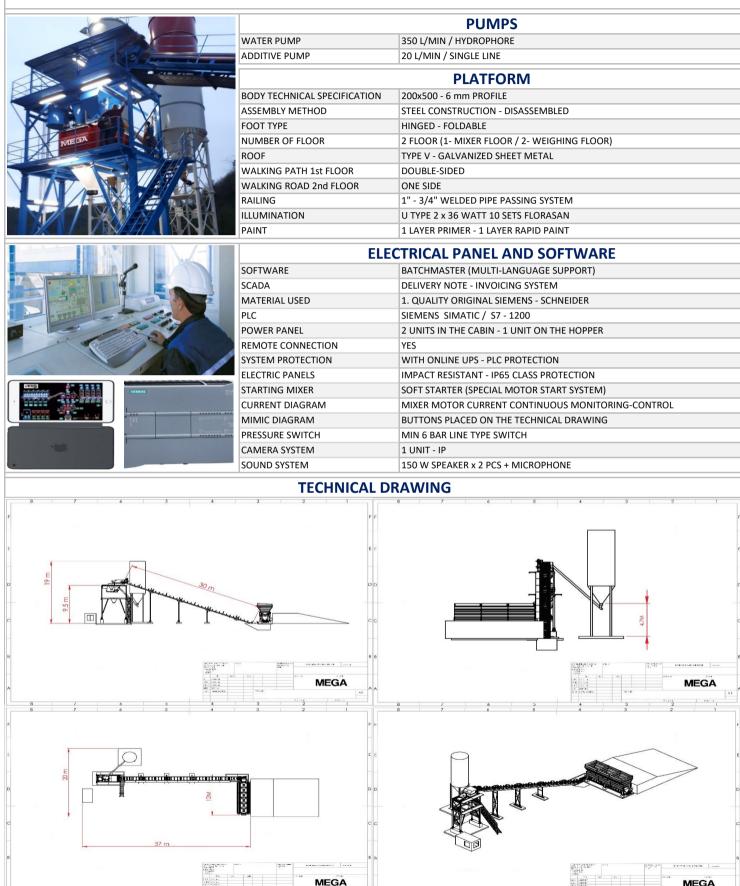
www.megaconcreteplants.com



FACTORY : Şinik Organize Sanayi Sitesi 1 Nolu Cadde No:23 Akçabaat - Trabzon / TURKEY - info@megaexportglobal.com SALES OFFICE :Sanayi Mahallesi Devlet Karayolu Caddesi No:84 Ortahisar -Trabzon / TURKEY-info@megaconcreteplants.com

<u>\$\$+90 542 359 67 37</u>

GENERAL TECHNICAL SPECIFICATIONS



www.megaconcreteplants.com

Lütfen Bu Belgeyi Yazdırmadan Önce Çevreyi Düşünün./Please consider the environment before printing this document